## Applying Online to Ontario's Universities

101 Online Application for Ontario High School Students

www.ouac.on.ca/ouac-101



# Step 1: Get Your OUAC Access Codes

Your guidance counsellor will give you a confidential letter containing your access codes:

- Temporary PIN
- School Number
- Student Number

These numbers allow you to access your 101 Application.

Your PIN is confidential! Don't share it with anyone else.

# Step 2: Research Your University Options

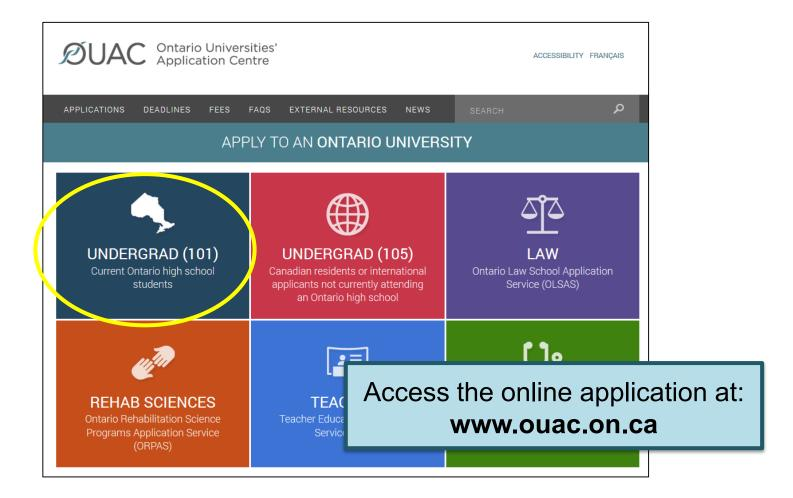
- Visit OUInfo (ontariouniversitiesinfo.ca) to see what each university has to offer. Review the OUInfo Postcard.
- Read the **101 Application Guide** (available at www.ouac.on.ca/guide/101-guide) for information about the universities and up-to-date program information.
- Check out university publications, websites and tours.
- Talk to counsellors, family, teachers and friends.
- Write down your program choices and codes, and keep them handy.



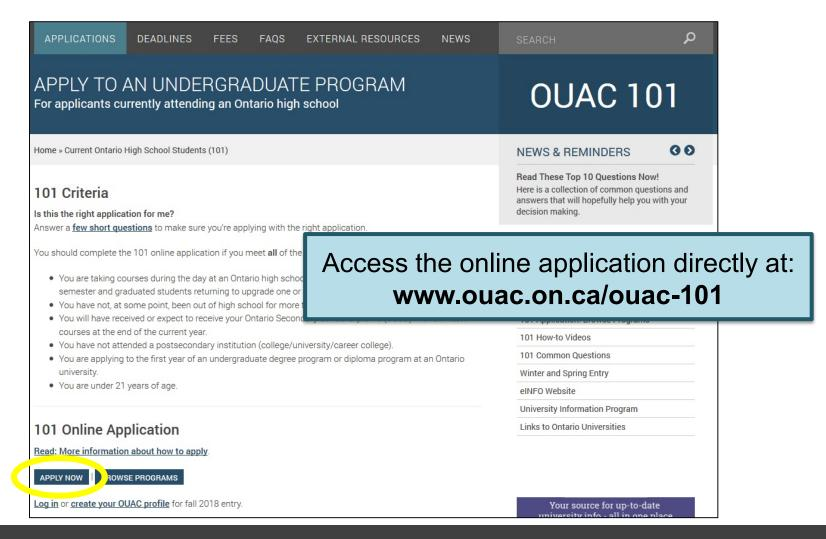
### Step 3: Mark Your Calendar

- October/November 2019: Schools distribute Access Code letters for the 101 Online Application.
- January 15, 2020: Deadline to submit your completed application to the OUAC.
- February 4, 2020: Recommended last date to make changes to your application.
- May 27, 2020: Latest date you can expect a response to your application for admission.
- June 1, 2020: The earliest date you may be required to respond to an Ontario university offer of admission and give a financial commitment (e.g., registration deposit, residence deposit, etc.).

# Step 4: Apply!



### Let's Get Started!



### Creating an Account For the First Time

**DUAC** Ontario Universities' Application Centre

Français Print



#### **Ontario Secondary School Application (101)**

#### Log In

You are not logged in. Log in.

#### Application Links

2019 Entry

Browse Programs

#### Help Links

Info

About 101 OUAC & Privacy

Applicant Responsibilities

Contact Us

Intend to Apply For OSAP?

Start Your Research with eINFO

#### \* Required field

\* Username

?

Recover your username

\* Password

Request a temporary password.

#### Create Account

Is this your first time filling out an Ontario university application? Create My OUAC Account

Log In

### The first time you log in:

You will need to create an OUAC Account.

### Your OUAC Account

#### Create My OUAC Account

f this is your first time logging in, you need to create your OUAC Account. Do not create more han one account. You will use your username and password to apply to all OUAC applications rom now on.	
<b>lote:</b> If you have applied through the OUAC any time after August 2016, you should have an UUAC account.	
Required field	
<ul> <li>First Name         If you only have 1 name, enter it as both your first name and your last name/family name.     </li> </ul>	
Middle Name(s)	
Last Name/Family Name	
Date of Birth (Format: yyyy-mm-dd)	
Enter Your Email Address	
We will send a verification email to this email address. If you do not receive a verification email, go to "My OUAC Profile" in your application and click "Re-send Verification Email".	
Note: You will not be able to submit your application until you verify your email address.	
Email Address	
Confirm Email	
Create a Username and Password	
Note: Create a username that is personal and that you can remember. We recommend that you do not use any previous OUAC identification numbers (e.g., an old OUAC Reference Number or IT number). Do not use accented characters (e.g., é, è, ê, ë).	
Username	
* Password	
* Confirm Password	
Terms and Conditions	

### Create Your Username and Password

Create a username that is easy for you to remember. You will use it to apply to all OUAC applications from now on.

### Welcome and Access Codes

#### Welcome

#### Read important 101 news and reminders.

#### Search FAQs.

This application is only for current Ontario high school students who are applying to start undergraduate study in 2020 (January-September). **All application fees are non-refundable**.

If you have chosen the wrong application, return to the OUAC website to select another.

#### Here are some helpful tips to get you started:

- You will need your Application Access Code Letter with your school information and PIN.
   Please see your guidance office if the second second
- Use the "Application Links" menu application in any order.
- Click "Review and Submit" at any
- Before you submit your application and/or change information you h
- After 20 minutes of inactivity, you Please be advised that your chan

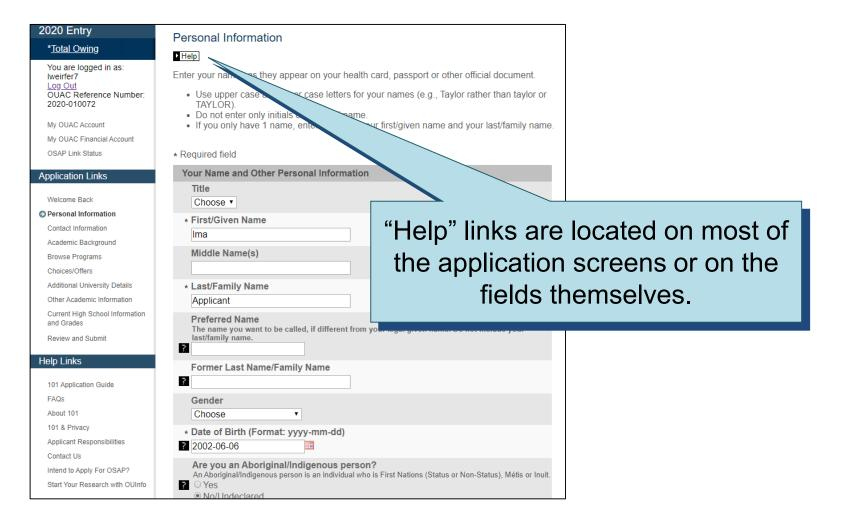
#### Your OUAC Reference Number

You will be assigned an OUAC Reference number is application-specific and is n services.

My Access Codes	
* Required field	
* School Number	
* Student Number	
* Temporary PIN	
Save	

Review the helpful tips on the Welcome page and enter your access codes provided by your guidance counsellor to start your online application.

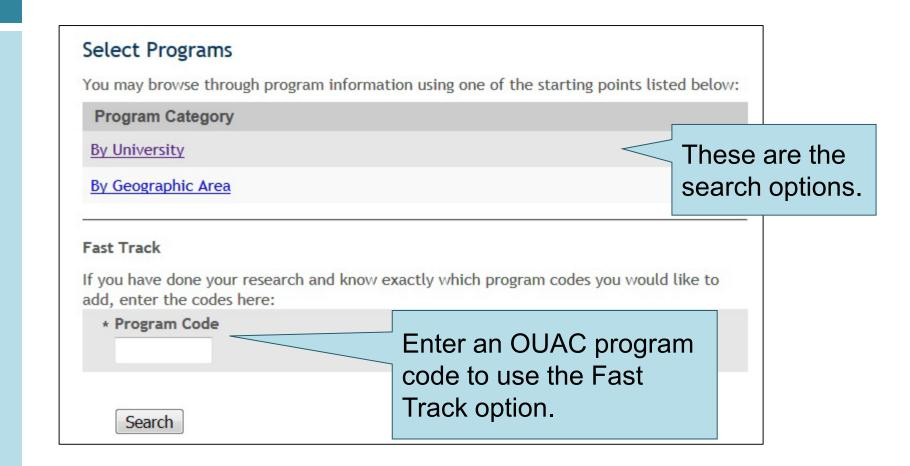
## Navigating the 101 Application



### Add Personal and Contact Info

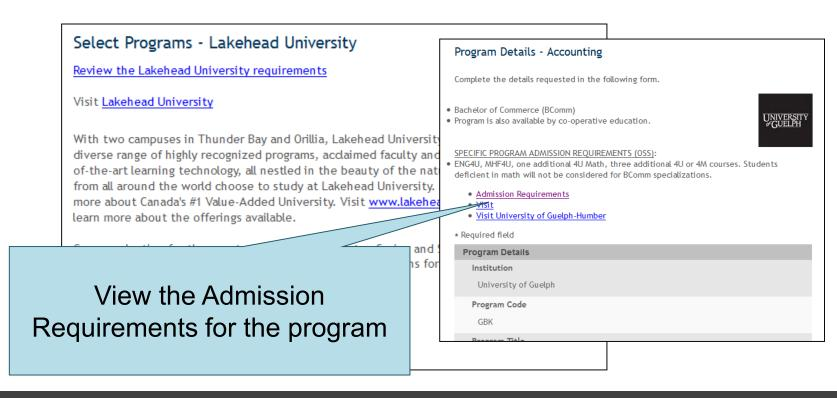
Mary       Home address, mailing address and 1 phone number are required.         Middle Name(s)       My Email       Action         Last Name/Family Name       Image: Change       Image: Change         Chapman       Image: Change       Image: Change         Preferred/Commonly Used Name       Image: Change       Image: Change         Former Last Name/Family Name       Image: Change       Image: Change         Gender       Image: Choose       Image: Choose       Image: Change         Date of Birth (Format: yyyy-mm-dd)       Image: Change       Image: Change       Image: Change         1998-01-01       Image: Change       Image: Change       Image: Change       Image: Change         Status in Canada (at time of applying)       Image: Change       Image: Change       Image: Change         Status in Canada (at time of applying)       Image: Change       Image: Change       Image: Change         Status in Canada (at time of applying)       Image: Change       Image: Change       Image: Change	our Name and Other Personal Information			
Former Last Name/Family Name       I Add         Gender       My Addresses       Address Type       Action         Gender       No information available.       No information available.       Image: Choose       Image: Choose         • Date of Birth (Format: yyyy-mm-dd)       Image: Choose       Image: Choose	Choose  First Name (Legal Given Name) Middle Name(s) Last Name/Family Name Chapman	Home address, mailing add My Email		ed. Actions Change
Instruction     Instruction     My Telephone     Telephone Type     Action       • Status in Canada (at time of applying)     O Canadian Citizen     Numbers     Action	Former Last Name/Family Name	My Addresses	Address Type	Actions
O Study Permit     O Diplomatic     O Convention Refugee (Protected Person)     O Visitor     O No Status		My Telephone Numbers No information available.		Actions

# **Select Your Programs**

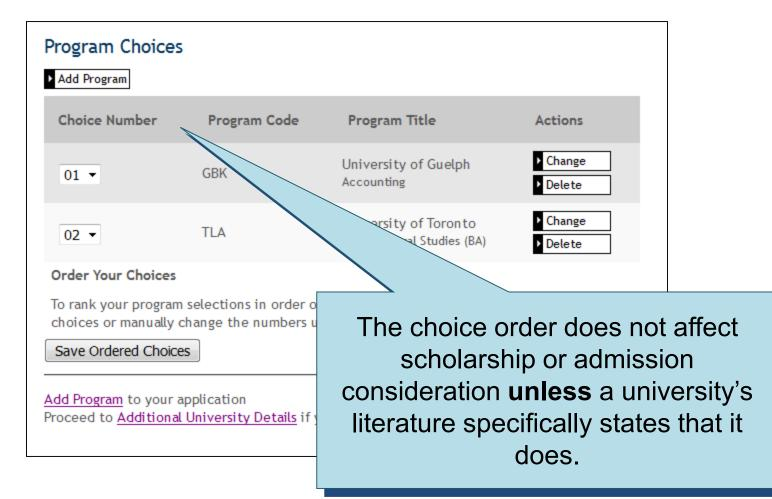


### Once You've Selected a Program

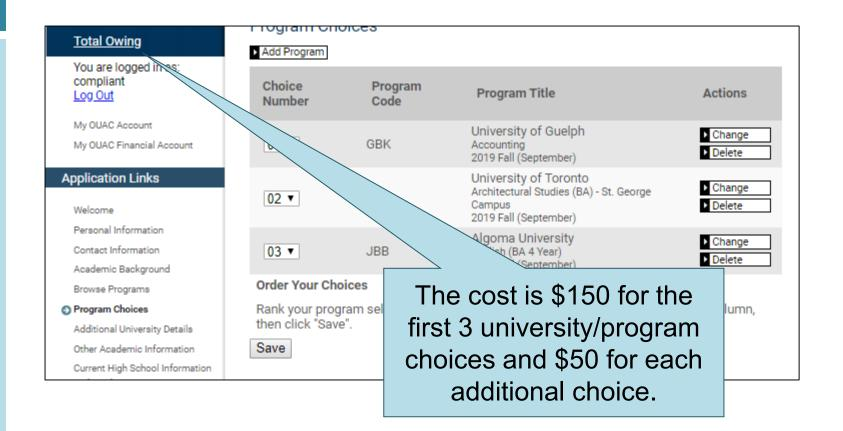
Complete the program details for each program selected.



### **Order Your Choices**



### Fees



### **Answer Questions**

You must complete the Additional University Details and questions in the "Other Academic Information" section.

#### Additional University Details

\* Required field

Algoma	University
--------	------------

Previous Year Applied

Choose a year ∨

**Ryerson University** 

**Previous Year Applied** 

Choose a year ∨

Trent University

Previous Year Applied

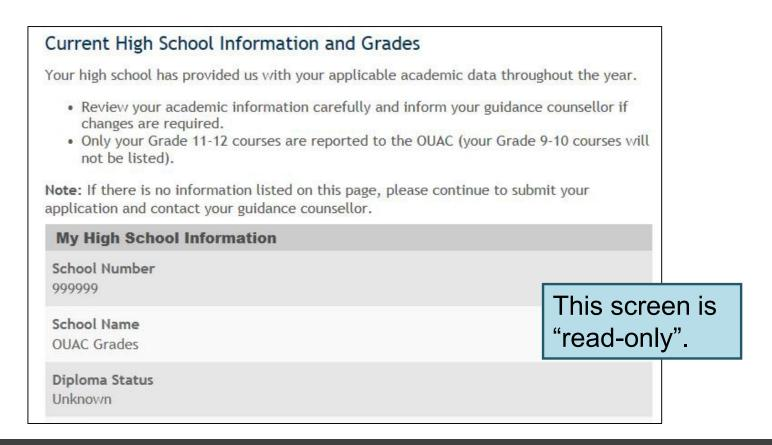
Save

Other Academic Information
Help
Required field
Other Information
My total number of years in Ontario high schools (including current school year) Choose
My total number of years in a Canadian school system Choose
My total number of years in an English-language school system outside of Canada Choose
In which country? Choose
My International Baccalaureate (IB) program type (if applicable)
I intend to write (or have already written) an Advanced Placement Exam by June of the current school year AP exams are administered by The College Board in the United States.
? OYes ONo



## **Current High School Info/Grades**

#### Please monitor and report errors to your guidance counsellor.



# **Submitting Your Application**

#### **Review and Submit**

Please review your information:

- Correct any errors or warnings by returning to the appropriate section of your application.
- Once satisfied that your information is accurate, read the "Applicant's Declaration".
- Click "I Verify and Agree" to proceed to payment.

Once you have successfully submitted your application, you will receive an OUAC Reference Number.

Warnings

• 5251: Make sure you entered your name correctly. Do not use all capital letters.

This information was provided in Personal Information:

Your Name and Other Personal Information

Title

Click here to proceed to the payment screen.

I Verify and Agree

# Paying for Your Application

You can pay by the following methods:

 VISA/MasterCard/American Express: You will need the card number, expiry date and CVV/CVC/CID number.

### 2. Online Banking:

You will receive a bill payment account number from the OUAC when you submit your application

# Paying for Your Application

Payment Options	Once you choose your
r dymone options	method of payment
Credit Card (VISA, MasterCard or American Express)	and click "Continue",
Prepaid credit cards and VISA debit cards are not accepted.	you will receive your
Important: Do not click the "Back" button in your browser after you payment.	OUAC Reference
<ul> <li>More</li> </ul>	Number.

Online Banking (Canadian banks and credit unions only). This process usually takes 2-5 business days.

More

Western Union Business Solutions - GlobalPay for Students (Bank to bank transfer for international payments only)
 The OUAC cannot

More

Continue

The OUAC cannot process your application without the application fee.

## Finishing

- On the "Complete" page, print the screen displaying your OUAC Reference Number (2020-XXXXX) and further instructions. You will also receive an email.
- Store your OUAC Reference Number, as you will need to include this number when communicating with the OUAC and the universities.

#### Complete

I de the your application has been submitted. Your OUAC Reference Number is: :

Your application will be forwarded to your university choice(s) once the application service fee is successfully processed. All fees are non-refundable.

### **Request a Temporary Password**

#### Request a Temporary Password

To request a temporary password, enter your username. A temporary password will be emailed to you and will expire 1 hour from the time sent.

\* Required field

\* Username

Recover your username

\* Email Address

Request a temporary password Cancel

### Need Assistance?

Read the "FAQ" section and the 101 Application Guide on our website at: www.ouac.on.ca/faq-application/101/.

Contact us: OUAC 170 Research Lane Guelph ON N1G 5E2

Telephone: 519-823-1063 Fax: 519-823-5232 Email: <u>101sup@ouac.on.ca</u>

Website: www.ouac.on.ca/ouac-101

