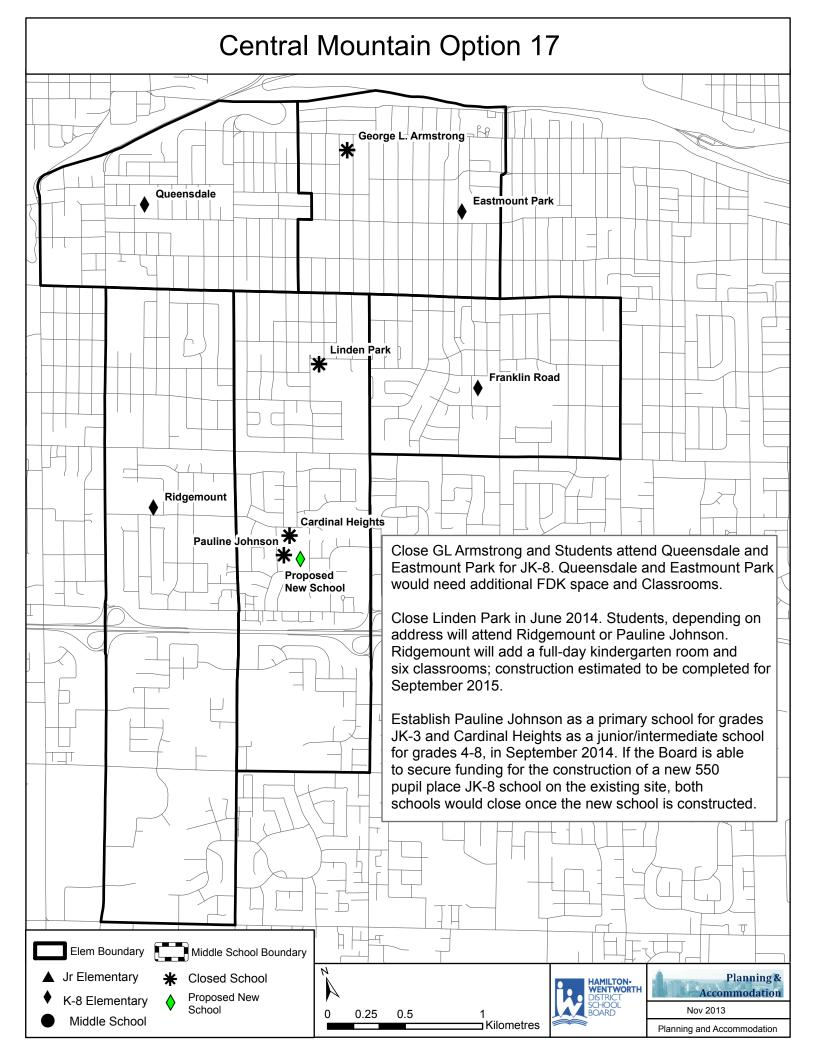


School	OTG	2013	2014	2015	2016	2017	2018	2019	2020	2021	2022
Cardinal Heights (6-8)	308 348 463 483 633 319 314 279 290 Current OTG	312	299	218	202	225	226	246	229	233	228
	508	101%	97%	71%	66%	73%	73%	80%	74%	76%	74%
Eastmount Park (Closed June	248	216	219								
2015)	548	62%	63%								
Franklin Road (JK-8)	463	355	358	476	472	466	459	457	452	451	448
	483	77%	77%	99%	98%	97%	95%	95%	94%	93%	93%
George L. Armstrong (JK-8)	622	327	318	558	562	533	525	518	524	498	499
	033	52%	50%	88%	89%	84%	83%	82%	83%	79%	79%
Linden Park (Closed June 2015)	310	154	159								
	519	48%	50%								
Pauline Johnson (JK-5)	21/	265	279	306	318	311	316	315	316	316	316
Pauline Johnson (JK-3)	514	84%	89%	97%	101%	99%	101%	100%	101%	101%	101%
Queensdale (JK-5 in 2015)	270	188	195	233	237	244	233	229	225	222	218
Queensuale (JK-5 III 2015)	279	67%	70%	83%	85%	88%	84%	82%	81%	79%	78%
Pidgemount (IK-5)	200	247	251	242	247	247	250	251	257	263	269
Ridgemount (JK-5)	290	85%	87%	84%	85%	85%	86%	87%	89%	91%	93%
Total	Current OTG	2,062	2,078	2,033	2,038	2,026	2,009	2,016	2,003	1,983	1,978
	2,954	70%	70%	88%	88%	88%	87%	87%	87%	86%	86%
2015 OTG	2,307										

Cardinal Heights- None Eastmount Park- None Franklin Road- 1 FDK, Gym GL Armstrong- 2 FDK - renos Linden Park- Closed Pauline Johnson- None Queensdale- 1 FDK - reno Ridgemount- None ** If a school is proposed to close and contains a daycare (Eastmount Park, Linden Park) that daycare will be accommodated in different HWDSB School.



Option 17

School	OTG	2013	2014	2015	2016	2017	2018	2019	2020	2021	2022
Cardinal Heights (4-8)	308	312	249	241	246						
	508	101%	81%	78%	80%						
Eastmount Park (JK-8 2015)	348	216	219	398	402	390	376	370	371	350	351
	414	62%	63%	96%	97%	94%	91%	89%	90%	84%	85%
Franklin Road (JK-8)	463	355	358	347	346	343	339	340	337	341	337
	403	77%	77%	75%	75%	74%	73%	73%	73%	74%	73%
George L. Armstrong (Closed	633	327	318								
June 2015)	035	52%	50%								
New K-8 on Cardinal Heights Site	550					550	563	573	565	565	563
(Open 2017)						100%	102%	104%	103%	103%	102%
Linden Park (Closed June 2014)	319	154									
		48%									
Pauline Johnson (JK-3)	314	265	302	290	288						
Pauline Johnson (JK-3)		84%	96%	92%	92%						
Queensdale (JK-8 2015)	279	188	195	318	321	309	303	292	288	282	278
Queensuale (JK-0 2015)	345	67%	70%	92%	93%	90%	88%	85%	83%	82%	81%
Ridgemount (JK-8)	290	247	436	440	435	435	428	441	443	445	449
Ridgemount (JR-0)	443	85%	150%	99%	98%	98%	97%	100%	100%	100%	101%
Total	Current OTG	2,062	2,078	2,033	2,038	2,026	2,009	2,016	2,003	1,983	1,978
	2,954	70%	79%	89%	89%	91%	91%	91%	90%	90%	89%
2014 OTG	2,635										
2015 OTG	2,287										

2017 OTG Potential Renovations/Additions

Cardinal Heights- Closed

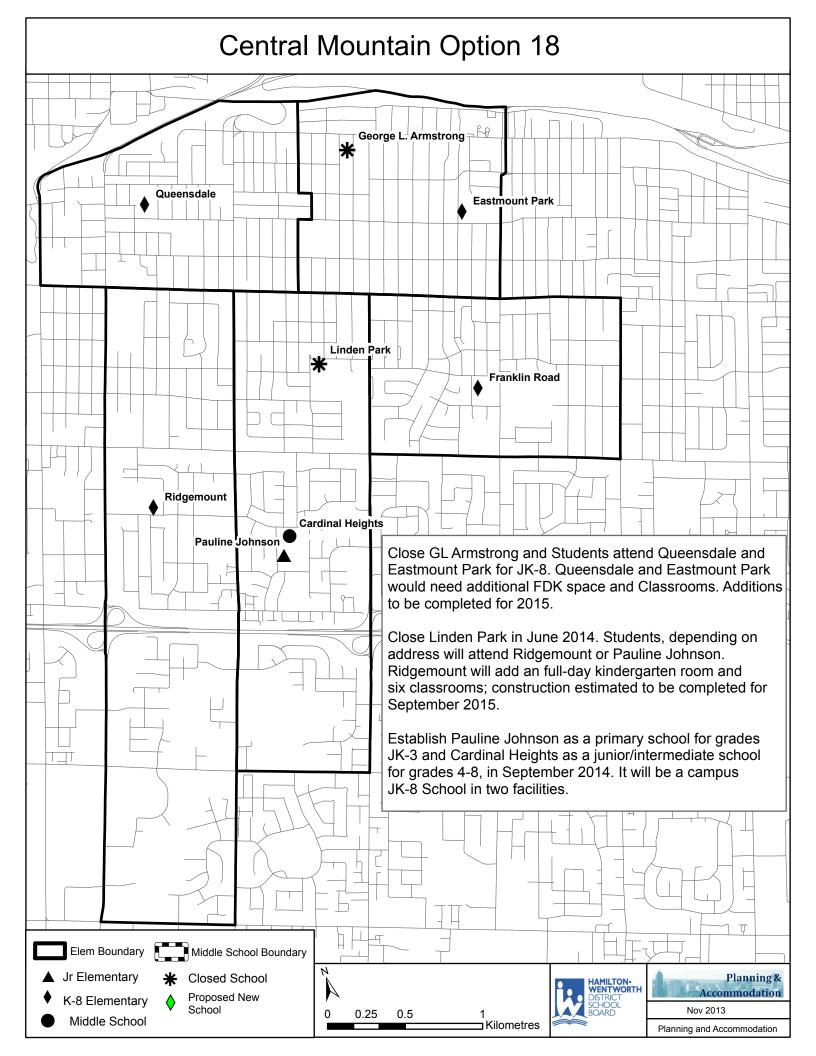
Eastmount Park- 1 FDK, 2 Classroom, Possible Gym

2,215

Franklin Road- None

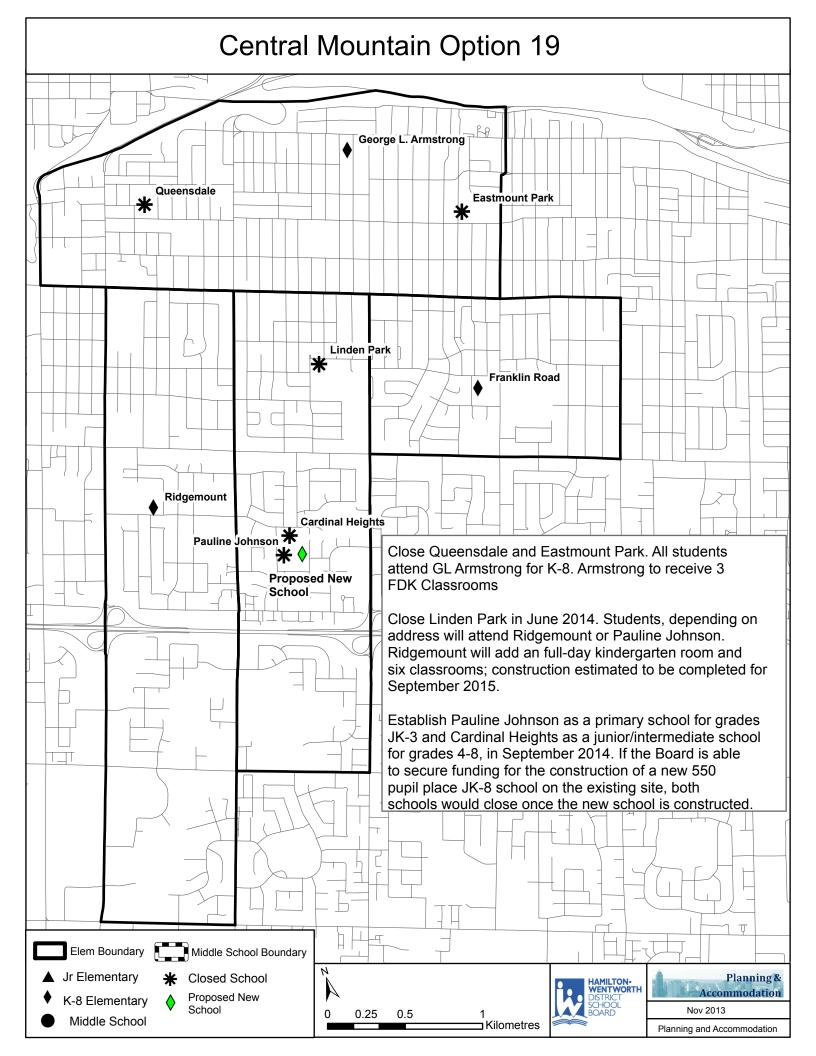
GL Armstrong- Closed

Linden Park- Closed Pauline Johnson- None Queensdale- 1 FDK, 2 Classroom Ridgemount- 1 FDK, 6 Room, Gym



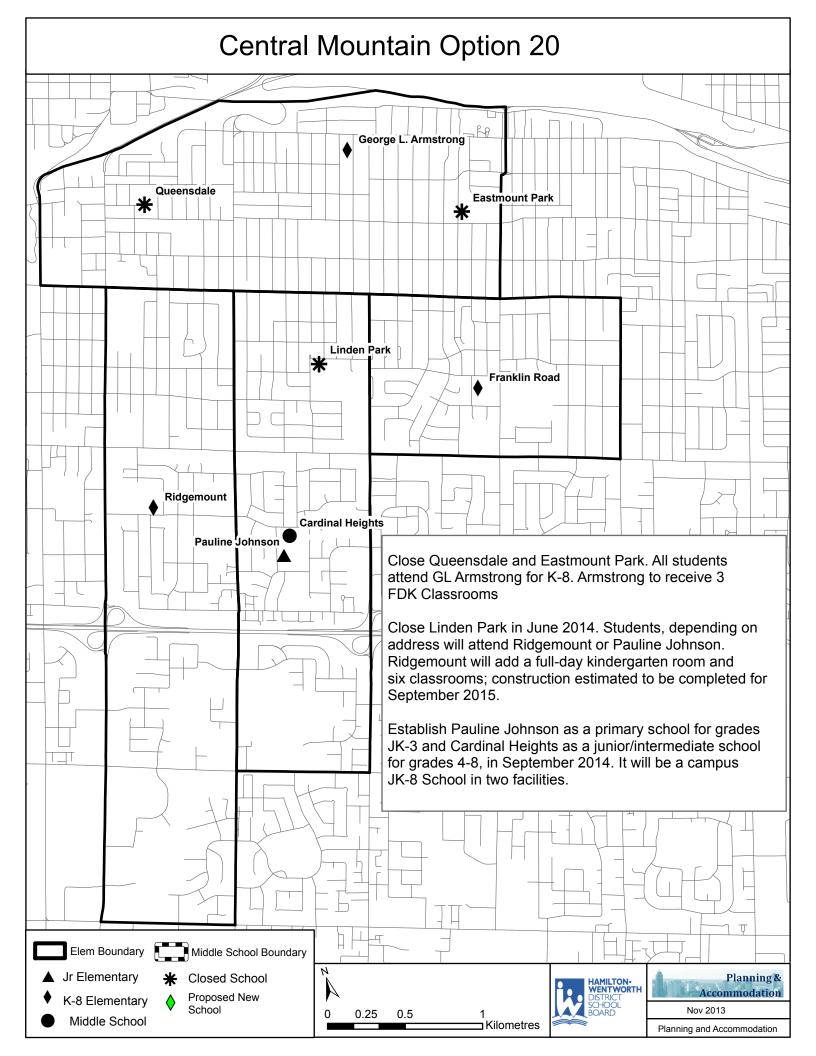
School	OTG	2013	2014	2015	2016	2017	2018	2019	2020	2021	2022
Cardinal Heights (4-8)	308 348 414 463 633 633) 319 314 279 345 290 443 Current OTG	312	249	241	246	265	278	287	278	278	276
		101%	81%	78%	80%	86%	90%	93%	90%	90%	90%
Eastmount Park (JK-8 2015)	348	216	219	398	402	390	376	370	371	350	351
	414	62%	63%	96%	97%	94%	91%	89%	90%	84%	85%
Franklin Road (JK-8)	163	355	358	347	346	343	339	340	337	341	337
	403	77%	77%	75%	75%	74%	73%	73%	73%	74%	73%
George L. Armstrong (Closed	633 -	327	318								
June 2015)		52%	50%								
Linden Park (Closed June 2014)	210	154									
	519	48%									
Pauline Johnson (JK-3)	31/	265	302	290	288	285	285	286	287	287	287
Faume Johnson (JR-3)	514	84%	96%	92%	92%	91%	91%	91%	91%	91%	91%
Queensdale (JK-8 2015)	279	188	195	318	321	309	303	292	288	282	278
Queensuale (JK-8 2015)	345	67%	70%	92%	93%	90%	88%	85%	83%	82%	81%
Ridgemount (JK-8)	290	247	436	440	435	435	428	441	443	445	449
Kiugembunt (JK-8)	443	85%	150%	99%	98%	98%	97%	100%	100%	100%	101%
Total	Current OTG	2,062	2,078	2,033	2,038	2,026	2,009	2,016	2,003	1,983	1,978
	2,954	70%	79%	89%	89%	89%	88%	88%	88%	87%	86%
2014 OTG	2,635										
2015 OTG	2,287										

Cardinal Heights- None Eastmount Park- 1 FDK, 2 Classroom, Possible Gym Franklin Road- None GL Armstrong- Closed Linden Park- Closed Pauline Johnson- None Queensdale- 1 FDK, 2 Classroom Ridgemount- 1 FDK, 6 Room, Gym



School	OTG	2013	2014	2015	2016	2017	2018	2019	2020	2021	2022
Cardinal Heights (4-8)	308	312	249	241	246						
Cardinal Heights (4-6)	508	101%	81%	78%	80%						
Eastmount Park (Closed June	348	216	219								
2015)	548	62%	63%								
Franklin Road (JK-8)	463	355	358	347	346	343	339	340	337	341	337
	403	77%	77%	75%	75%	74%	73%	73%	73%	74%	73%
George L. Armstrong (JK-8)	633	327	318	715	723	699	679	662	659	632	629
George L. Annstrong (JK-8)	693	52%	50%	103%	104%	101%	98%	96%	95%	91%	91%
Linden Derk (Cleared Lune 2014)	319	154									
Linden Park (Closed June 2014)	515	48%									
New K-8 on Cardinal Heights Site	550 -					550	563	573	565	565	563
(Open 2017)						100%	102%	104%	103%	103%	102%
Deuline Johnson (IV 5)	314	265	302	290	288						
Pauline Johnson (JK-5)	514	84%	96%	92%	92%						
Queensdale (Closed 2015)	279	188	195								
Queensuale (Closed 2015)	279	67%	70%								
Ridgemount (JK-8)	290	247	436	440	435	435	428	441	443	445	449
Kidgemodiit (JK-8)	448	85%	150%	98%	97%	97%	96%	98%	99%	99%	100%
Total	Current OTG	2,062	2,078	2,033	2,038	2,026	2,009	2,016	2,003	1,983	1,978
	2,954	70%	70%	91%	92%	94%	93%	94%	93%	92%	92%
2014 OTG	2,635										
2015 OTG	2,226										
2017 OTG	2,154										

Cardinal Heights- Closed Eastmount Park- Closed Franklin Road- None GL Armstrong- 3 FDK Linden Park- Closed Pauline Johnson- None Queensdale- Closed Ridgemount- 1 FDK, 6 Classrooms, Gym



School	OTG	2013	2014	2015	2016	2017	2018	2019	2020	2021	2022
Cardinal Heights (4-8)	308	312	249	241	246	265	278	287	278	278	276
	508	101%	81%	78%	80%	86%	90%	93%	90%	90%	90%
Eastmount Park (Closed June	348	216	219								
2015)		62%	63%								
Franklin Road (JK-8)	463	355	358	347	346	343	339	340	337	341	337
	405	77%	77%	75%	75%	74%	73%	73%	73%	74%	73%
George L. Armstrong (JK-8)	633	327	318	715	723	699	679	662	659	632	629
	693	52%	50%	103%	104%	101%	98%	96%	95%	91%	91%
Linden Park (Closed June 2014)	319	154									
	519	48%									
Pauline Johnson (JK-3)	314	265	302	290	288	285	285	286	287	287	287
Pauline Johnson (JK-3)	514	84%	96%	92%	92%	91%	91%	91%	91%	91%	91%
Queensdale (Closed 2015)	279	188	195								
Queensuale (closed 2013)	275	67%	70%								
Ridgemount (JK-8)	290	247	436	440	435	435	428	441	443	445	449
Kidgemount (JK-8)	448	85%	150%	98%	97%	97%	96%	98%	99%	99%	100%
Total	Current OTG	2,062	2,078	2,033	2,038	2,027	2,009	2,016	2,003	1,983	1,978
	2,954	70%	70%	91%	92%	91%	90%	91%	90%	89%	89%
2014 OTG	2,635										
2015 OTG	2,226										

Cardinal Heights- None Eastmount Park- Closed Franklin Road- None GL Armstrong- 3 FDK Linden Park- Closed Pauline Johnson- None Queensdale- Closed Ridgemount- 1 FDK, 6 Classrooms, Gym